

May 23. 2023

# **Markets Seem Sanguine On Ceiling**

X-date estimates converge on early June; markets don't seem rattled yet RRP usage largely driven by SLR constraints on bank balance sheets

iFlow shows short-end demand outpaces that of longer maturities

### X-date Approaches, Markets Remain Calm

At least as of this writing, anxiety around the debt ceiling seems somewhat subdued. With the exception of a rather modest kink in the front end of the T-bill curve and a widening in credit default swap spreads, markets appear relatively sanguine. Moreover, anecdotal evidence suggests that investors are content to assume that a deal will be made and implemented to stave off a potential default. In the meantime, as negotiations proceed at a fits-and-starts cadence, X-date estimates are converging. Most independent forecasters now expect the US Treasury will run out of funds somewhere between June 1 and June 10 in the absence of a deal. In the chart below, we plot maturing debt each day in June. In total, nearly \$1.2trn is scheduled to be paid out over the course of the month.

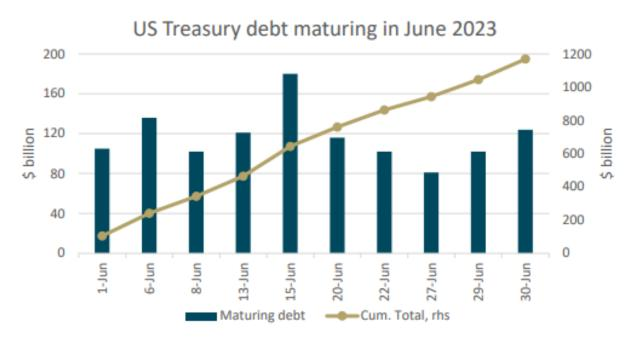
As of Friday last week, the Treasury had \$61bn in its General Account, and around \$90bn in extraordinary measures that can still be deployed. There will be an expected influx of cash of around \$80bn on June 15, after which, if Treasury could hold on until then, another approximately \$140bn in extraordinary measures would become available. However, funds are dwindling. Secretary Yellen remarked over the weekend that "the

## X-date likely in early June; talks ongoing

Assuming, then, that the X-date is indeed sometime during the first 10 days in June and noting that, so far, negotiations between the White House and Congressional Republicans have not yielded a deal, we're surprised to see markets so sanguine at the moment. We again point to the summer of 2011, the last time the debt ceiling was so fraught with uncertainty. We remind readers that between July 7 and Aug. 7, the S&P 500 lost 16.6% of its value and the yield on the 10y note fell over 100bp. The agreement to raise the debt ceiling then was struck on Aug. 2, just before the X-date would have become binding, and yet markets continued to be risk-off until Aug. 7. At the time, it was thought that significant spending cuts would be anti-growth and possibly lead to a recession, which explains why markets continued to deteriorate for a few days after the agreement was reached.

While we're not privy to where negotiations stand or their chance of success, we do think as the X-date nears without a deal markets will start to feel the stress and begin to express disapproval of the situation. This could focus the two parties' minds to the point where they come to an agreement, but it could be a costly way to achieve clarity. However, we cannot responsibly claim that we're sure a deal will be arrived at in time. We think this nonzero probability of crossing the X-date will begin to weigh on market sentiment in the meantime.

## \$1.2trn Due In June



### RRP Driven by SLR Regulations

In a recently posted entry on its Liberty Street Economics blog, the New York Fed examined bank balance sheet costs and usage of the Overnight Reverse Repo (RRP) facility. We have written a great deal on RRP usage over the last 12 months or so, arguing that a dearth of T-bill issuance, policy uncertainty, and excess cash liquidity in the system have conspired to push RRP daily usage to extraordinary levels. RRP daily take-up has been over \$2 trillion since June 2022, recently fluctuating between \$2.2trn and \$2.3trn.

The blog post cited above, drawn on a larger set of research in an associated staff paper (more technical and comprehensive), tests various potential drivers of RRP take-up and concludes that balance sheet costs, in the form the Supplementary Leverage Ratio (SLR), have been behind much of the impressive growth in RRP usage. In short, the SLR is a US implementation of the Basel III leverage ratio, which became effective in 2018. It requires banks to hold capital against assets, and essentially disincentivizes banks from expanding their balance sheet – it's a cost imposed on banks based on the size of their balance sheets.

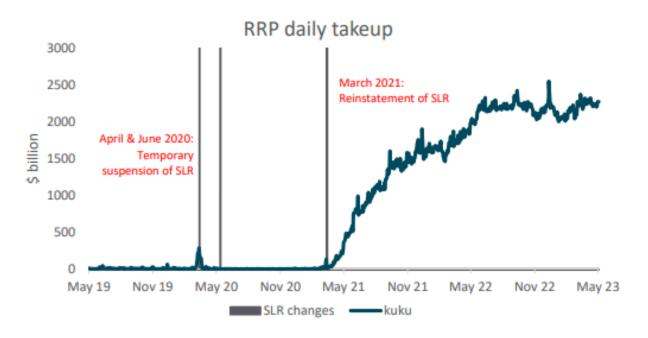
## Regulatory relief unlikely for a long time

In April 2020, among many emergency measures it set up to help mitigate the economic and financial downside of the lockdowns, the Federal Reserve eased the SLR for bank holding companies to allow them to expand their balance sheets without incurring the additional costs of the leverage ratio. In June 2020, this relief on SLR was extended to depository institutions. The actions exempted central bank reserves and US Treasury securities from the SLR calculation, essentially allowing for the effects of quantitative easing to be transmitted through the banking system. A year later, on March 31, 2021, the Fed ended the temporary relief and balance sheet constraints were again imposed.

Using proprietary data, the NY Fed study indicates that after March 2021, banks pushed deposits toward affiliated money market mutual funds (MMFs), that is, to MMFs sponsored by an asset manager belonging to a bank's holding company. The chart below shows the explosion in overall daily RRP usage that occurred immediately following the re-imposition of the SLR constraint on banks.

Without regulatory relief, we think RRP usage will remain high. Much has been discussed about the expected deluge of Treasury security issuance once the debt ceiling is (hopefully) resolved. As much as \$1trn or more in new supply is expected to hit markets in the immediate aftermath of a resolution. While this should help drain RRP by offering alternative assets for MMFs to invest in, we think the SLR story is more important, although we don't expect regulatory relief to be swift in coming.

### Watch The SLR



Source: BNY Mellon Markets, Bloomberg, NY Federal Reserve

### **Short-End Flows Outpace Longer-Duration Flows**

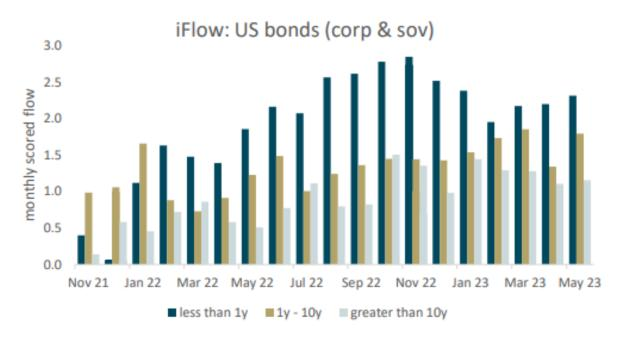
We have frequently pointed out that according to our iFlow data, investors in US bonds are piling into the short end of the yield curve, eschewing duration risk. This has been the case since the beginning of last year, coinciding more or less with the Fed's policy tightening cycle, which began in March 2022. Looking at the chart below, we can see that the increase in demand for sub-1y maturity US paper spiked in January 2022 (dark blue bars), a few months before the Fed's first hike, and this demand has remained elevated ever since.

## Short-duration paper still in high demand

We also plot – using monthly averages of daily scored flow – flows to bonds with between

1 and 10 years in maturity (amber bars) and those over 10 years in maturity (light blue bars). Note that flows into the short-maturity paper have exceed flows into either of the two longer-duration buckets for the entire period from the beginning of 2022. Also note that there is a small, steady increase in flows into the medium-duration paper, while flows into 10y+ paper have been steady and well below the level of flows into the very short-date bonds. We think this demand for short-dated paper will persist as long as investors are avoiding duration, which coincides with general risk-aversion in the bond market.

### **UST Demand At Various Maturities**



Source: BNY Mellon Markets, iFlow

Please direct questions or comments to: iFlow@BNYMellon.com



CONTACT JOHN





#### bnymellon.com

BNY Mellon is the corporate brand of The Bank of New York Mellon Corporation and may be used as a generic term to reference the corporation as a whole and/or its various subsidiaries generally. This material and any products and services may be issued or provided under various brand names in various countries by duly authorized and regulated subsidiaries, affiliates, and joint ventures of BNY Mellon, which may include any of the following. The Bank of New York Mellon, at 225 Liberty St, NY, NY USA, 10286, a banking corporation organized pursuant to the laws of the State of New York, and operating in England through its branch at One Canada Square, London E14 5AL, UK, registered in England and Wales with numbers FC005522 and BR000818. The Bank of New York Mellon is supervised and regulated by the New York State Department of Financial Services and the US Federal Reserve and authorized by the Prudential Regulation Authority. The Bank of New York Mellon, London Branch is subject to regulation by the Financial Conduct Authority and limited regulation by the Prudential Regulation Authority. Details about the extent of our regulation by the Prudential Regulation Authority are available from us on request. The Bank of New York Mellon SA/NV, a Belgian public limited liability company, with company number 0806.743.159, whose registered office is at 46 Rue Montoyerstraat, B-1000 Brussels, Belgium, authorized and regulated as a significant credit institution by the European Central Bank (ECB), under the prudential supervision of the National Bank of Belgium (NBB) and under the supervision of the Belgian Financial Services and Markets Authority (FSMA) for conduct of business rules, and a subsidiary of The Bank of New York Mellon. The Bank of New York Mellon SA/NV operates in England through its branch at 160 Queen Victoria Street, London EC4V 4LA, UK, registered in England and Wales with numbers FC029379 and BR014361. The Bank of New York Mellon SA/NV (London Branch) is authorized by the ECB and subject to limited regulation by the Financial Conduct Authority and the Prudential Regulation Authority. Details about the extent of our regulation by the Financial Conduct Authority and Prudential Regulation Authority are available from us on request. The Bank of New York Mellon SA/NV operating in Ireland through its branch at 4th Floor Hanover Building, Windmill Lane, Dublin 2, Ireland trading as The Bank of New York Mellon SA/NV, Dublin Branch, is authorised by the ECB and is registered with the Companies Registration Office in Ireland No. 907126 & with VAT No. IE 9578054E. The Bank of New York Mellon, Singapore Branch, subject to regulation by the Monetary Authority of Singapore. The Bank of New York Mellon, Hong Kong Branch, subject to regulation by the Hong Kong Monetary Authority and the Securities & Futures Commission of Hong Kong. If this material is distributed in Japan, it is distributed by The Bank of New York Mellon Securities Company Japan Ltd, as intermediary for The Bank of New York Mellon. If this material is distributed in, or from, the Dubai International Financial Centre ("DIFC"), it is communicated by The Bank of New York Mellon, DIFC Branch, regulated by the DFSA and located at DIFC, The Exchange Building 5 North, Level 6, Room 601, P.O. Box 506723, Dubai, UAE, on behalf of The Bank of New York Mellon, which is a wholly-owned subsidiary of The Bank of New York Mellon Corporation. This material is intended for Professional Clients only and no other person should act upon it. Not all products and services are offered in all countries.

The information contained in this material is intended for use by wholesale/professional clients or the equivalent only and is not intended for use by retail clients. If distributed in the UK, this material is a financial promotion.

This material, which may be considered advertising, is for general information purposes only and is not intended to provide legal, tax, accounting, investment, financial or other professional advice on any matter. This material does not constitute a recommendation by BNY Mellon of any kind. Use of our products and services is subject to various regulations and regulatory oversight. You should discuss this material with appropriate advisors in the context of your circumstances before acting in any manner on this material or agreeing to use any of the referenced products or services and make your own independent assessment (based on such advice) as to whether the referenced products or services are appropriate or suitable for you. This material may not be comprehensive or up to date and there is no undertaking as to the accuracy, timeliness, completeness or fitness for a particular purpose of information given. BNY Mellon will not be responsible for updating any information contained within this material and opinions and information contained herein are subject to change without notice. BNY Mellon assumes no direct or consequential liability for any errors in or reliance upon this material.

This material may not be distributed or used for the purpose of providing any referenced products or services or making any offers or solicitations in any jurisdiction or in any circumstances in which such products, services, offers or solicitations are unlawful or not authorized, or where there would be, by virtue of such distribution, new or additional registration requirements.

The terms of any products or services provided by BNY Mellon to a client, including without limitation any administrative, valuation, trade execution or other services shall be solely determined by the definitive agreement relating to such products or services. Any products or services provided by BNY Mellon shall not be deemed to have been provided as fiduciary or adviser except as expressly provided in such definitive agreement. BNY Mellon may enter into a foreign exchange transaction, derivative transaction or collateral arrangement as a counterparty to a client, and its rights as counterparty or secured party under the applicable transactional agreement or collateral arrangement shall take precedence over any obligation it may have as fiduciary or adviser or as service provider under any other agreement.

Pursuant to Title VII of The Dodd-Frank Wall Street Reform and Consumer Protection Act of 2010 and the applicable rules thereunder, The Bank of New York Mellon is provisionally registered as a swap dealer with the Commodity Futures Trading Commission ("CFTC") and is a swap dealer member of the National Futures Association (NFAID 0420990).

BNY Mellon (including its broker-dealer affiliates) may have long or short positions in any currency, derivative or instrument discussed herein. BNY Mellon has included data in this material from information generally available to the public from sources believed to be reliable. Any price or other data used for illustrative purposes may not reflect actual current conditions. No representations or warranties are made, and BNY Mellon assumes no liability, as to the suitability of any products and services described herein for any particular purpose or the accuracy or completeness of any information or data contained in this material. Price and other data are subject to change at any time without notice.

Rates: neither BNY Mellon nor any other third party provider shall be liable for any errors in or delays in providing or making available the data (including rates, WM/Reuters Intra-Day Spot Rates and WM/Reuters Intra-Day Forward Rates) contained within this service or for any actions taken in reliance on the same, except to the extent that the same is directly caused by its or its employees' negligence. The WM/Reuters Intra-Day Spot Rates and WM/Reuters Intra-Day Forward Rates are provided by The World Markets Company plc ("WM") in conjunction with Reuters. WM shall not be liable for any errors in or delays in providing or making available the data contained within this service or for any actions taken in reliance on the same, except to the extent that the same is directly caused by its or its employees' negligence.

The products and services described herein may contain or include certain "forecast" statements that may reflect possible future events based on current expectations. Forecast statements are neither historical facts nor assurances of future performance. Forecast statements typically include, and are not limited to, words such as "anticipate", "believe", "estimate", "expect", "future", "intend", "likely", "may", "plan", "project", "should", "will", or other similar terminology and should NOT be relied upon as accurate indications of future performance or events. Because forecast statements relate to the future, they are subject to inherent uncertainties, risks and changes in circumstances that are difficult to predict. iFlow® is a registered trademark of The Bank of New York Mellon Corporation under the laws of the United States of America and other countries.

This document is intended for private circulation. Persons accessing, or reading, this material are required to inform themselves about and to observe any restrictions that apply to the distribution of this information in their jurisdiction.

Currency Administration is provided under and subject to the terms of a definitive agreement between BNY Mellon and the client. BNY Mellon exercises no investment discretion thereunder, but acts solely pursuant to the instructions in such agreement or otherwise provided by the client. Unless provided by definitive agreement, BNY Mellon is not an agent or fiduciary thereunder, and acts solely as principal in connection with related foreign exchange transactions.

All references to dollars are in US dollars unless specified otherwise.

This material may not be reproduced or disseminated in any form without the prior written permission of BNY Mellon. Trademarks, logos and other intellectual property marks belong to their respective owners.

The Bank of New York Mellon, member FDIC.

© 2020 The Bank of New York Mellon Corporation. All rights reserved.